Crimping Tool

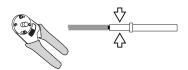
Used to crimp DTP Series solid contacts on wire sizes from 2.05 mm² to 3.30 mm²

Includes:

1 x HT-070309 Crimping Tool

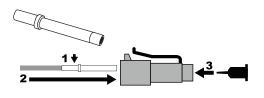


How to Crimp solid type pins

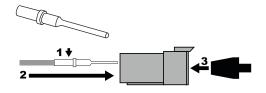


- (1) Crimp Pin to wire and then
- (2) Insert into harness side of Plug
- (3) Insert Wedge to lock the pin into the connector

Male Plug (Uses female pins)



Female Receptacle/Socket (Uses male pins)



HT-070309

Revision #1



Need more help?

AUS: +61 2 9729 0999 USA East: (888) 298 8116 USA West: (949) 490 5660 Europe: +43 720 883968 UK: 0121 285 6650 NZ: 09 887 0616





www.haltech.com/support support@haltech.com



Solid Contacts - Suits DTP Series Crimping Tool

60E070-TH

unst not have been opened or tampered with)

for credit only (no refunds given) and is subject to a 10% Restocking fee. (Any sealed packaging Returning a sensor or accessory product after 30 days of purchase: Product may be returned

for credit or full retund. (Any sealed packaging must not have been opened or tampered with) Ketnuing a sensor or accessory product within 30 days of purchase: Product may be returned

accept these terms please return the sensor in its original unopened packaging within 30 days for a been opened or tampered with. This will be clearly noted on the product packaging. If you do not accessory that is supplied in sealed packaging is strictly non-refundable if the sealed packaging has Haltech will not be held responsible for product returns lost during transit. The sale of any sensor or must be sent via a freight method with adequate tracking, insurance and proof of delivery services. packaging will incur extra charges to return the item to a re-saleable condition. All product returns undamaged product and its original packaging. Any product returned with missing accessory items or Please include a copy of the original purchase invoice, receipt or bill of sale along with the unused, Product Returns

liable for special or consequential damages.

implied, including any implied warranty of merchantability or fitness. In no event shall Haltech, be toregoing is exclusive and in lieu of all other warranties or representations, either expressed or of purchase. This shall constitute the sole liability of Haltech. To the extent permitted by law, the be defective as mentioned above, it will be replaced or repaired if returned prepaid along with proof the warranty period, must be presented to obtain warranty service. If the Haltech product is found to copy of the original purchase invoice, receipt or bill of sale which indicates that the product is within workmanship for a period of 12 months from the date of purchase. Proof of purchase in the form of a $\label{eq:halfech Limited Warranty} \begin{picture}(100,00) \put(0.5){\line(1,0){190}} \put(0.5){\$

incorrect installation of Haltech products are totally the responsibility of the installer. that particular application. Any damage to parts or consequential damage or costs resulting from the is clearly on the installer to ensure that both their knowledge and the parts selected are correct for No responsibility whatsoever is accepted by Haltech for the fitment of Haltech Products. The onus Installation of Haltech Products

local and federal laws and regulations. Please check with your local vehicle authority before using the responsibility of the installer and/or user of this product to ensure compliance with all applicable vehicles only. Using Halfech products for street/road use on public roads is prohibited by law. It is Haltech products are designed and sold for sanctioned off-road/competition non-emissions controlled It is unlawful to tamper with your vehicle's emissions equipment. Haltech Off-Road Usage Policy

